

## **INSTRUCTIONS FOR:**

# **MOBILE CHEST 4 DRAWER WITH BALL BEARING RUNNERS**

MODEL No: AP2401M

Thank you for purchasing a Sealey product. Manufactured to a high standard this product will, if used according to these instructions and properly maintained, give you years of trouble free performance.



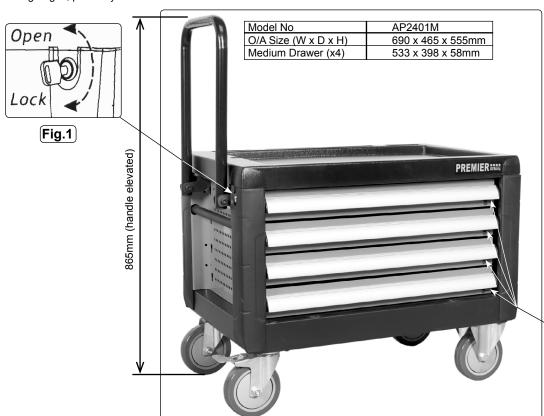
IMPORTANT: READ THESE INSTRUCTIONS CAREFULLY. NOTE THE SAFE OPERATIONAL REQUIREMENTS, WARNINGS AND CAUTIONS. USE THIS PRODUCT CORRECTLY AND WITH CARE FOR THE PURPOSE FOR WHICH IT IS INTENDED. FAILURE TO DO SO MAY CAUSE DAMAGE AND/OR PERSONAL INJURY AND WILL INVALIDATE THE WARRANTY. RETAIN THESE INSTRUCTIONS FOR FUTURE USE.

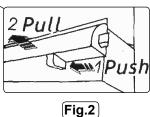
#### SAFETY PRECAUTIONS

- **GENERAL SAFETY INSTRUCTIONS.**
- Read the operator's manual carefully before using your tool chest.
- Ensure drawers are fully closed and the self locking catch is activated before moving the tool chest.
- Always use on a horizontal level surface where possible and beware of inclines greater than 5°. Store heaviest items in lowest drawers.
- DO NOT overload tool chest (20kg per drawer maximum). DO NOT open more than one drawer at a time.
- DO NOT step, stand or sit on the tool chest. DO NOT allow children to play with the tool chest.

### INTRODUCTION & SPECIFICATIONS

Heavy gauge steel with double wall construction for extra strength and durability. Ball bearing drawer runners provide superior performance and carry heavier loads. Each drawer fitted with a catch to prevent unexpected opening when being moved around the workshop. Added security provided by side mounted cylinder locks, supplied with two keys. Unique design incorporates perforated side panels for hanging tools and accessories. Ideally suited for the Sealey Premier range of Modular Tool Trays. Fitted with robust pulling handle and anti-shock protection on all four corners to minimise accidental damage. Rust and solvent resistant powder coat paint finish. Fitted with Ø125mm wheels, two fixed and two with swivel castors, one with toe lock. Suitable for use in garages, pits or by the mobile mechanic.





# **OPERATION**

- Before moving the tool chest ensure that the drawers are closed and locked (fig.1) to prevent accidental opening.
- Each drawer is fitted with a self locking catch mechanism on the right hand side of the drawer underneath the handle, to open drawer push the catch to the left to release the catch and pull the drawer open (fig.2). WARNING! Only open one drawer at a time.

### **MAINTENANCE**

Clean externally with a lightly moistened cloth and mild detergent, periodically lubricate and clean drawer runners with a lightly oiled cloth.



Environmental Protection.
Recycle unwanted materials instead of disposing of them as waste. All tools, accessories and packaging should be sorted, taken to a recycle centre and disposed of in a manner which is compatible with the environment.

Parts support is available for this product. To obtain a parts listing, please log on to www.sealey.co.uk, email sales@sealey.co.uk or phone 01284 757500.

NOTE: It is our policy to continually improve products and as such we reserve the right to alter data, specifications and component parts without prior notice. IMPORTANT: No liability is accepted for incorrect use of product.

WARRANTY: Guarantee is 12 months from purchase date, proof of which will be required for any claim.


INFORMATION: For a copy of our latest catalogue and promotions call us on 01284 757525 and leave your full name and address, including postcode.



Sole UK Distributor, Sealey Group, Power Kempson Way, Suffolk Business Park, PRODUCTS Bury St. Edmunds, Suffolk, IP32 7AR



**111** 01284 757500 01284 703534



www.sealey.co.uk

Original Language Version

(AP2401M Issue: 1 - 23/04/13)